Engine Driven

Sec. 40

PAGE 235 NOVEMBER 2014





Models 82C1-GX160 and 82C1-1B20

Size 2" x 2"



PUMP SPECIFICATIONS

Size: 2" x 2" (51 mm x 51 mm) NPT - Male.

Casing: Powder Coated Aluminum Alloy 380.

Maximum Operating Pressure 139 psi (958 kPa).*

Enclosed Type, Four Vane Impeller: 356 Cast Aluminum.

Not Recommended for Handling Solids.

Volute Scroll: Gray Iron 30.

Seal: Mechanical, Self-Lubricated. Silicon Carbide Rotating and Stationary Faces. Fluorocarbon Elastomers (DuPont Viton® or Equivalent). Stainless Steel Cage and Spring. Maximum Temperature of Liquid Pumped 160°F (71°C).*

Shaft Sleeve: Stainless Steel.

Flap Valve: EPDM.
Flanges: Gray Iron 30.
O-Rings: EPDM.

Fill/Drain Plugs: Plastic.

Internal Wetted Hardware: Stainless Steel. **External Hardware:** Standard Plated Steel.

Standard Equipment: Strainer. Roll Cage ^w/Rubber Feet. **Optional Equipment:** Wheel Kit ^w/Semi-Pneumatic Tires.

High Pressure Hose Kit.

*Consult Factory for Applications Exceeding Maximum Pressure and/or Temperature Indicated.

HONDA GASOLINE ENGINE SPECIFICATIONS

Model: Honda GX160.

Type: Single Cylinder, Four Cycle, Air Cooled, Overhead Valve, Gasoline Engine.

Displacement: 9.9 Cu. In. (163 cc).
Carburetor: Horizontal Type.
Lubrication: Splash System.
Air Cleaner: Dual Element.

Fuel Tank: 0.95 U.S. Gal. (3,6 Liters). Full Load Operating Time: 2.8 Hrs.

Starter: Rope Rewind.

Standard Equipment: Muffler W/Guard. Manual Rotary Stop Switch. Manual Choke and Throttle Control. "Oil Alert" Low Oil Shut Down. Transistorized Magneto Ignition.



82C1-GX160 SHOWN



HATZ DIESEL ENGINE SPECIFICATIONS

Model: Hatz 1B20. EPA Tier: Tier 4.

Type: Single Cylinder, Four Cycle, Air Cooled, Diesel

Engine.

Displacement: 14.8 Cu. In. (243 cc). Lubrication: Forced Circulation.

Air Cleaner: Dry Type.

Fuel Tank: 0.79 U.S. Gal. (3,0 Liters). Full Load Operating Time: 2.7 Hours.

Starter: Rope Rewind.

Standard Equipment: Exhaust Silencer Muffler W/Guard. 90° Exhaust Deflector. Hand Throttle and Stop Control.

HATZ PUBLISHED PERFORMANCE:

Maximum Intermittent Net B.H.P. 4.6 (3,4 kW) @ 3600 RPM



GORMAN-RUPP PUMPS

www.grpumps.com

Specifications Subject to Change Without Notice

Printed in U.S.A.

Specification Data

SECTION 40, PAGE 235

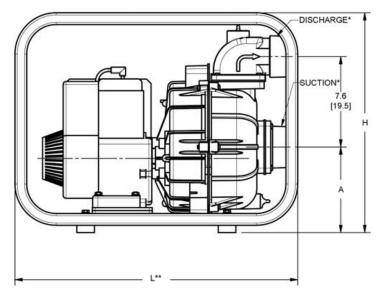
APPROXIMATE DIMENSIONS and WEIGHTS

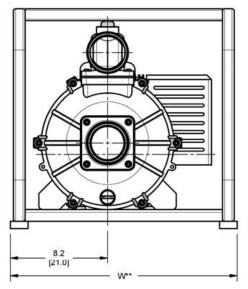
SHIPPING WEIGHT:

82C1-GX160: 90 LBS. (41 KG.) 82C1-1B20: 110 LBS. (50KG.)

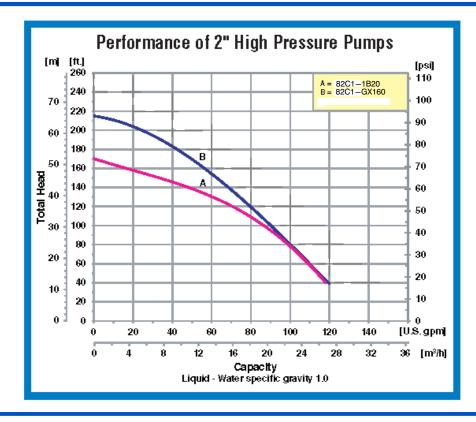
WHEEL KIT ADD 25 LBS. (11.3 KG.); SHIPPING CRATE

(SEPARATE) 3 CU. FT. (0,1 CU. M.)





DIMENSIONS				
Model	Α	L	w	Н
82C1-GX160	7.4	24.0	19.2	18.6
	(18,7)	(60.9)	(48,9)	(47,3)
82C1-1B20	7.9	24.0	19.2	18.6
	(20,0)	(60.9)	(48,9)	(47,3)





GORMAN-RUPP PUMPS

www.grpumps.com

Specifications Subject to Change Without Notice

Printed in U.S.A.